

World's Best Hospitals 2021

Methodology



Methodology – World's Best Hospitals 2021

Summary

- The World's Best Hospitals 2021 ranking lists the best hospitals in 25 countries: USA, Germany, Japan, South Korea, France, Italy, United Kingdom, Spain, Brazil, Canada, India, Australia, Mexico, The Netherlands, Poland, Austria, Thailand, Switzerland, Sweden, Belgium, Finland, Norway, Denmark, Israel and Singapore. The countries were mainly selected based on standard of living/life expectancy, population size, number of hospitals and data availability.
- The lists are based on three data sources:
 - **Recommendations from medical experts** (doctors, hospitals managers, health care professionals)
 - Results from patient surveys
 - Medical KPIs on hospitals
- The number of hospitals awarded in each country varies based on the number of hospitals and data availability in the respective country. USA had the most hospitals awarded with 350, while Israel and Singapore were represented with 10 hospitals each. In total, 2,000 hospitals were ranked in this third edition of the ranking.
- Every hospital in each country is rated by a score. Scores are only comparable between hospitals in the same country, because different sources for patient experience and medical KPIs were examined in each country. Since it was not possible to harmonize this data, cross-country comparisons of the scores are not possible (example: A score of 90 in country A doesn't necessarily mean that this hospital is better than a hospital with a score of 87 in country B).
- Specialized hospitals like heart or cancer hospitals differ in their offer from general hospitals, and therefore are displayed in a separate list. This list is sorted alphabetically because Hospitals with different specialties are not comparable.
- In addition to the country lists, the study includes a **Global Top 200** list. This list includes a ranking of the 100 best global hospitals, ranks 101-200 are sorted alphabetically.

25 countries included in third edition of ranking

Overview of countries and number of awarded hospitals (I/II)

North, Central & South America



USA:

Top 350 Hospitals



<u>Canada:</u> Top 80 Hospitals



<u>Brazil:</u> Top 100 Hospitals



<u>Mexico:</u> Top 55 Hospitals Oceania

<u>Australia:</u> Top 60 Hospitals



25 countries included in third edition of ranking

Overview of countries and number of awarded hospitals (II/II)

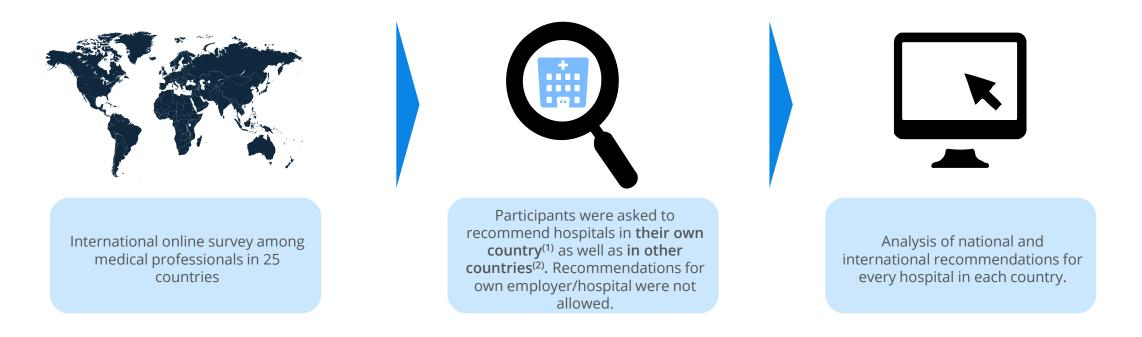
Europe						
<u>Germany:</u> Top 220 Hospitals	<u>France:</u> Top 125 Hospitals	<u>United Kingdom:</u> Top 125 Hospitals	<u>ltaly:</u> Top 125 Hospitals	<u>Spain:</u> Top 100 Hospitals	<u>Poland:</u> Top 50 Hospitals	<u>Austria:</u> Top 30 Hospitals
<u>The Netherlands:</u> Top 30 Hospitals	<u>Switzerland:</u> Top 30 Hospitals	<u>Belgium:</u> Top 20 Hospitals	<u>Sweden:</u> Top 20 Hospitals	<u>Denmark:</u> Top 15 Hospitals	<u>Finland:</u> Top 15 Hospitals	<u>Norway:</u> Top 15 Hospitals

Hospital evaluation based on three data sources



Over 74,000 medical experts were invited to the survey 1 Hospital recommendations from peers

From September to November 2020 Statista, invited tens of thousand of medical professionals (mostly doctors, but also hospital managers and other healthcare professionals, e.g. nurses) in the 25 selected countries to an online survey. The survey was also promoted on newsweek.com.



(1) Original question: If the hospital you work for cannot accept a patient for medical treatment (e. g. due to capacity limits, geographical distance, insurance reasons), would there be one or more other hospitals in your country that you would recommend for the patient based exclusively on quality and service?

Existing data on hospitals was collected

Methodology: Patient experience data and hospital KPIs



- Publicly available data from existing patient surveys was used to analyze patient experience⁽¹⁾
- Patient surveys are typically conducted by insurance companies among patients after hospitalization
- Examples of survey topics:
 - General satisfaction with hospital
 - Recommendation of hospital
 - Satisfaction with medical care
 - Satisfaction with service and organization



- Key performance indicators on hospitals from a variety of public sources were collected for most countries⁽²⁾
- The KPIs differ between the countries. Examples of included data:
 - Data on quality of care for specific treatments
 - Data on hygiene measures and patient safety
 - Data on number of patients per doctors / per nurse

SCORE FOR PATIENTS EXPERIENCE

SCORE FOR MEDICAL KPIS

- (1) Data on patient's experience from official sources was not available for Austria, Denmark, Finland, Norway, Poland, Sweden, Thailand, Belgium, Spain, Mexico, Australia, Canada, Singapore, India, Brazil, Japan and the United Kingdom. In these countries evaluations from Google serve as a substitute but were considered with a lower weight in the scoring model.
- (2) Hospital KPIs were not available for Belgium, Denmark, Finland, India, Israel, The Netherlands, Poland, Spain, Mexico, Singapore, Thailand.

A global board of renowned experts validated the ranking

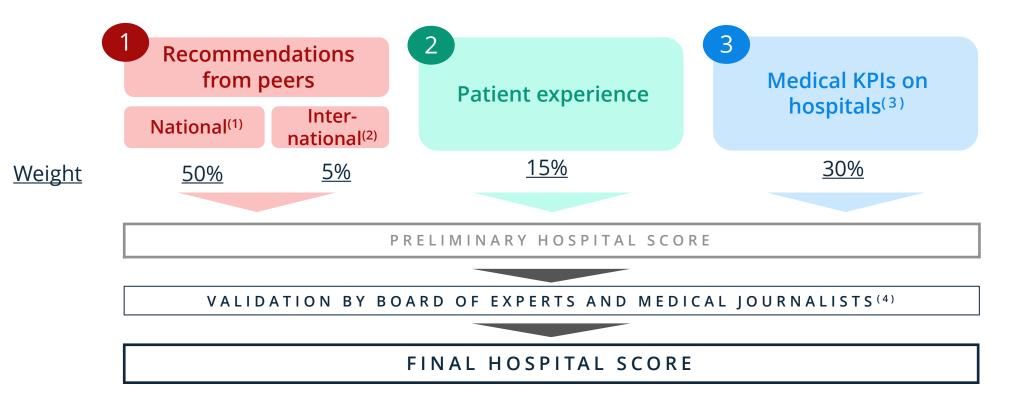
Overview of global expert board



THE GLOBAL BOARD OF MEDICAL EXPERTS PROVIDED QUALITY ASSURANCE AS WELL AS METHODOLOGICAL INPUT FOR THE RANKING

A score was calculated for each hospital

Scoring model



Recommendations from peers (doctors, hospital managers and healthcare professionals) account for 55% (50% national recommendations and 5% international recommendations) of each hospital's score. They are assigned the highest weighting in the calculation of the score because medical experts are able to best assess the quality of a hospital.

- (1) Recommendations from peers from the respective country
- (2) Recommendations from peers from other countries
- (3) In case there is no official KPI data available, the score is calculated by recommendations and patient experience only
- (4) The preliminary results were checked for plausibility by a board of experts consisting of renowned medical professionals as well as a a medical journalist and his international network. The results of this validation were then incorporated quantitatively in the first criteria (recommendations from peers)

Result: tables of the best hospitals in each country

Example: World's Best Hospitals - USA

Rank	Hospital	Score	City
1	Mayo Clinic - Rochester	98.4	Rochester, MN
2	Cleveland Clinic	92.4	Cleveland, OH
3	Massachusetts General Hospital	89.1	Boston, MA
4	The John Hopkins Hospital	84.6	Baltimore, MD
5	Stanford Health Care - Stanford Hospital	79.9	Stanford, CA

[...]

Example: World's Best Hospitals - Germany

Rank	Hospital	Score	City
1	Charité - Universitätsmedizin Berlin	93.2	Berlin
2	Universitätsklinikum Heidelberg	92.8	Heidelberg
3	Klinikum der Universität München	84.1	München
4	Klinikum rechts der Isar der Technischen Universität München	83.8	München
5	Medizinische Hochschule Hannover	83.3	Hannover

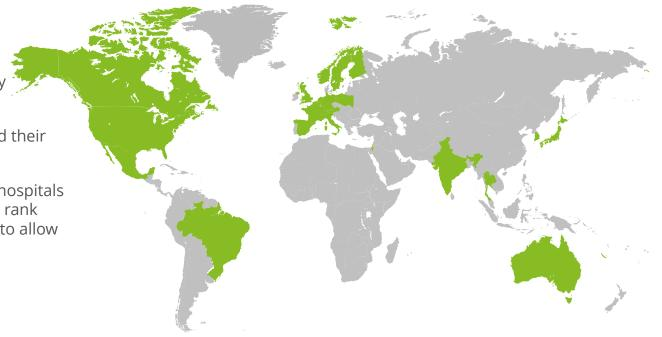
[...]

HOSPITALS WITH THE HIGHEST SCORES IN EACH COUNTRY WERE AWARDED

World's Best Hospitals: Global Top 200 List

Methodology of the Global Top 200 List

- In addition to the country lists the study provides a list of the Top 200 best hospitals worldwide. This list is separated into two parts:
 - Global Top 100 hospitals, sorted by rank
 - Global Top 101 to 200 hospitals, sorted alphabetically
- The top 100 hospitals were determined by the number of international recommendations received in the survey and their national rank.
- Ranks 101 through 200 in the list consist of the next best hospitals in each country. They are sorted alphabetically and not by rank because the data is too heterogenous between countries to allow for further cross-country comparison.
- The global list does not include specialized hospitals.



World's Best Hospitals partner network

Overview of involved parties

Newsweek

About Newsweek

Newsweek is a premier news magazine and website that has been bringing high-quality journalism to readers around the globe for over 80 years.

Newsweek provides the latest news, in-depth analysis and ideas about international issues, technology, business, culture and politics. In addition to its online and mobile presence, Newsweek publishes weekly English print editions in the United States, Europe/Middle East/Africa and Asia as well as editions in Japanese, Korean, Polish, Serbian and Spanish.

newsweek.com

statista 🗹

About Statista

Statista publishes worldwide established rankings and company listings with high profile media partners.

This research and analysis service is based on the success of <u>statista.com</u>. The leading data and business intelligence portal provides statistics, business relevant data, and various market and consumer studies/surveys.

statista-research.com